UNITED STATES SECURITIES AND EXCHANGE COMMISSION

Washington, D.C. 20549

FORM 8-K	

CURRENT REPORT

Pursuant to Section 13 or 15(d) of the Securities Exchange Act of 1934

Date of Report (Date of earliest event reported): ${\bf February~14,2019}$

ANTERO RESOURCES CORPORATION

(Exact name of registrant as specified in its charter)

Delaware (State or Other Jurisdiction of Incorporation) 001-36120

(Commission File Number)

80-0162034 (IRS Employer Identification Number)

1615 Wynkoop Street
Denver, Colorado 80202
(Address of Principal Executive Offices) (Zip Code)

Registrant's Telephone Number, including area code: (303) 357-7310

	eck the appropriate box below if the Form 8-K filing is intended to simultaneously satisfy the filing obligation of the registrant unde of the following provisions:
X	Written communications pursuant to Rule 425 under the Securities Act (17 CFR 230.425)
	Soliciting material pursuant to Rule 14a-12 under the Exchange Act (17 CFR 240.14a-12)
	Pre-commencement communications pursuant to Rule 14d-2(b) under the Exchange Act (17 CFR 240.14d-2(b))
	Pre-commencement communications pursuant to Rule 13e-4(c) under the Exchange Act (17 CFR 240.13e-4(c))
	licate by check mark whether the registrant is an emerging growth company as defined in Rule 405 of the Securities Act of 1933 (30.405 of this chapter) or Rule 12b-2 of the Securities Exchange Act of 1934 (§240.12b-2 of this chapter).
Em	nerging growth company
	In emerging growth company, indicate by check mark if the registrant has elected not to use the extended transition period for implying with any new or revised financial accounting standards provided pursuant to Section 13(a) of the Exchange Act. \Box

Item 7.01 Regulation FD Disclosure.

On February 14, 2019, Antero Resources Corporation ("Antero Resources") updated its monthly investor presentation. The updated investor presentation may be viewed on Antero Resources' website at www.anteroresources.com, and a copy of the investor presentation is included as Exhibit 99.1 to this Current Report on Form 8-K and is incorporated into this Item 7.01 by reference.

The information furnished in this Item 7.01 (including the exhibit) shall not be deemed "filed" for purposes of Section 18 of the Securities Exchange Act of 1934, as amended, or otherwise subject to the liabilities of that section, nor shall such information be deemed incorporated by reference in any filing under the Securities Act of 1933, as amended, regardless of any general incorporation language in such filing, except as shall be expressly set forth by specific reference in such filing.

Item 8.01 Other Events.

To the extent required by law, the information in Item 7.01 of this Form 8-K is incorporated into this Item 8.01.

NO OFFER OR SOLICITATION

The presentation attached as an exhibit hereto includes a discussion of the previously announced transaction between Antero Midstream Partners LP ("Antero Midstream") and Antero Midstream GP LP ("AMGP") and certain of their affiliates (the "Transaction"). This communication is for informational purposes only and does not constitute an offer to sell or the solicitation of an offer to buy any securities or a solicitation of any vote or approval, in any jurisdiction, pursuant to the Transaction or otherwise, nor shall there be any sale, issuance, exchange or transfer of the securities referred to in this document in any jurisdiction in contravention of applicable law. No offer of securities shall be made except by means of a prospectus meeting the requirements of Section 10 of Securities Act of 1933, as amended.

ADDITIONAL INFORMATION AND WHERE TO FIND IT

In connection with the Transaction, AMGP has filed with the U.S. Securities and Exchange Commission (the "SEC") a registration statement on Form S-4, that includes a joint proxy statement of Antero Midstream and AMGP and a prospectus of AMGP. The transaction will be submitted to Antero Midstream's unitholders and AMGP's shareholders for their consideration. Antero Midstream and AMGP may also file other documents with the SEC regarding the transaction. The registration statement on Form S-4 became effective on January 30, 2019, and the definitive joint proxy statement/prospectus is being delivered to Antero Midstream unitholders and AMGP shareholders of record as of January 11, 2019. This document is not a substitute for the registration statement and joint proxy statement/prospectus that has been filed with the SEC or any other documents that AMGP or Antero Midstream may file with the SEC or send to shareholders of AMGP or unitholders of Antero Midstream in connection with the transaction. INVESTORS AND SECURITY HOLDERS OF ANTERO MIDSTREAM AND AMGP ARE URGED TO READ THE REGISTRATION STATEMENT AND THE JOINT PROXY STATEMENT/PROSPECTUS REGARDING THE TRANSACTION AND ALL OTHER RELEVANT DOCUMENTS THAT ARE FILED OR WILL BE FILED WITH THE SEC, AS WELL AS ANY AMENDMENTS OR SUPPLEMENTS TO THESE DOCUMENTS, CAREFULLY AND IN THEIR ENTIRETY BECAUSE THEY WILL CONTAIN IMPORTANT INFORMATION ABOUT THE TRANSACTION AND RELATED MATTERS.

Investors and security holders are able to obtain free copies of the registration statement and the joint proxy statement/prospectus and all other documents filed or that will be filed with the SEC by AMGP or Antero Midstream through the website maintained by the SEC at http://www.sec.gov. Copies of documents filed with the SEC by Antero Midstream will be made available free of charge on Antero Midstream's website at http://investors.anteromidstream.com/investor-relations/AM, under the heading "SEC Filings," or by directing a request to Investor Relations, Antero Midstream Partners LP, 1615 Wynkoop Street, Denver, Colorado 80202, Tel. No. (303) 357-7310. Copies of documents filed with the SEC by AMGP will be made available free of charge on AMGP's website at http://investors.anteromidstreamgp.com/Investor-Relations/AMGP or by directing a request to Investor Relations, Antero Midstream GP LP, 1615 Wynkoop Street, Denver, Colorado 80202, Tel. No. (303) 357-7310.

Item 9.01 Financial Statements and Exhibits.

(d) Exhibits.

Exhibit No.	Description
99.1	Antero Resources Corporation January 2019 Investor Presentation.
	3

SIGNATURES

Pursuant to the requirements of the Securities Exchange Act of 1934, the registrant has duly caused this report to be signed on its behalf by the undersigned hereunto duly authorized.

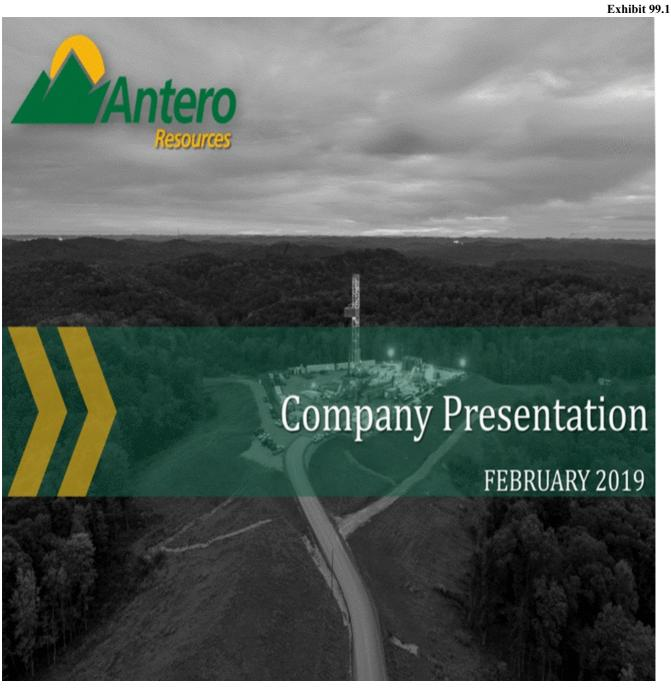
ANTERO RESOURCES CORPORATION

By: /s/ Glen C. Warren, Jr.

Glen C. Warren, Jr.

President and Chief Financial Officer

Dated: February 14, 2019



Legal Disclaimer



NO OFFER OR SOLICITATION

This presentation includes a discussion of a proposed business combination transaction (the "Transaction") between AM and AMGP. This presentation is for informational purposes only and does not constitute an offer to sell or the solicitation of an offer to buy any securities or a solicitation of any vote or approval, in any jurisdiction, pursuant to the Transaction or otherwise, nor shall there be any sale, issuance, exchange or transfer of the securities referred to in this document in any jurisdiction in contravention of applicable law. No offer of securities shall be made except by means of a prospectus meeting the requirements of Section 10 of the Securities Act of 1933, as amended.

IMPORTANT ADDITIONAL INFORMATION

In connection with the Transaction, AMGP has filed with the U.S. Securities and Exchange Commission ("SEC") a registration statement on Form S-4, that includes a joint proxy statement of AM and AMGP and a prospectus of AMGP. The Transaction will be submitted to AM's unitholders and AMGP's shareholders for their consideration. AM and AMGP may also file other documents with the SEC regarding the Transaction. The registration statement on Form S-4 has not been declared effective by the SEC, and the definitive joint proxy statement/prospectus has not yet been delivered to the shareholders of AMGP and unitholders of AM. This document is not a substitute for the registration statement and joint proxy statement/prospectus that has been filed with the SEC or any other documents that AMGP or AM may file with the SEC or send to shareholders of AMGP or unitholders of AM in connection with the Transaction. INVESTORS AND SECURITY HOLDERS OF ANTERO MIDSTREAM AND AMGP ARE URGED TO READ THE REGISTRATION STATEMENT AND THE JOINT PROXY STATEMENT/PROSPECTUS REGARDING THE TRANSACTION AND ALL OTHER RELEVANT DOCUMENTS THAT ARE FILED OR WILL BE FILED WITH THE SEC, AS WELL AS ANY AMENDMENTS OR SUPPLEMENTS TO THESE DOCUMENTS, CAREFULLY AND IN THEIR ENTIRETY BECAUSE THEY WILL CONTAIN IMPORTANT INFORMATION ABOUT THE TRANSACTION AND RELATED MATTERS.

Investors and security holders will be able to obtain free copies of the registration statement and the joint proxy statement/prospectus (when available) and all other documents filed or that will be filed with the SEC by AMGP or AM through the website maintained by the SEC at http://www.sec.gov. Copies of documents filed with the SEC by AM will be made available free of charge on AM's website at http://investors.anteromidstream.com/investor-relations/AM, under the heading "SEC Filings," or by directing a request to Investor Relations, Antero Midstream Partners LP, 1615 Wynkoop Street, Denver, Colorado 75219, Tel. No. (303) 357-7310. Copies of documents filed with the SEC by AMGP will be made available free of charge on AMGP's website at http://investors.anteromidstreamgp.com/investor-Relations/AMGP or by directing a request to Investor Relations, Antero Midstream GP LP, 1615 Wynkoop Street, Denver, Colorado 75219, Tel. No. (303) 357-7310.

PARTICIPANTS IN THE SOLICITATION

AMGP, AM, AR and the directors and executive officers of AMGP and AM's respective general partners and of AR may be deemed to be participants in the solicitation of proxies in respect to the Transaction.

Information regarding the directors and executive officers of AM's general partner is contained in AM's 2018 Annual Report on Form 10-K filed with the SEC on February 13, 2019, and certain of its Current Reports on Form 8-K. You can obtain a free copy of this document at the SEC's website at http://www.sec.gov or by accessing AM's website at http://www.anteromidstream.com. Information regarding the executive officers and directors of AMGP's general partner is contained in AMGP's 2018 Annual Report on Form 10-K filed with the SEC on February 13, 2019 and certain of its Current Reports on Form 8-K. You can obtain a free copy of this document at the SEC's website at www.sec.gov or by accessing the AMGP's website at http://www.anteromidstream.com. Information regarding the executive officers and directors of AR is contained in AR's 2018 Annual Report on Form 10-K filed with the SEC on February 13, 2019 and certain of its Current Reports on Form 8-K. You can obtain a free copy of this document at the SEC's website at www.sec.gov or by accessing the AMGP's website at http://www.anteroresources.com.

Investors may obtain additional information regarding the interests of those persons and other persons who may be deemed participants in the Transaction by reading the joint proxy statement/prospectus regarding the Transaction when it becomes available. You may obtain free copies of this document as described above.

Legal Disclaimer



This presentation includes "forward-looking statements." Such forward-looking statements are subject to a number of risks and uncertainties, many of which are beyond AR's control. All statements, except for statements of historical fact, made in this presentation regarding activities, events or developments AR expects, believes or anticipates will or may occur in the future, such as 2019 and long-term financial and operational outlook, the expected sources of funding and timing for completion of the share repurchase program if at all, impacts of hedge monetizations, the expected consideration to be received in connection with the closing of the Transaction, the timing of the consummation of the Transaction, if at all, impacts of natural gas price realizations, AR's expected ability to return capital to investors and targeted leverage metrics, AR's estimated unhedged EBITDAX multiples, future plans for processing plants and fractionators, AR's estimated production and the expected impact of Mariner East 2 on AR's NGL pricing, are forward-looking statements within the meaning of Section 27A of the Securities Act of 1933 and Section 21E of the Securities Exchange Act of 1934. All forward-looking statements speak only as of the date of this presentation. Although AR believes that the plans, intentions and expectations reflected in or suggested by the forward-looking statements are reasonable, there is no assurance that these plans, intentions or expectations will be achieved. Therefore, actual outcomes and results could materially differ from what is expressed, implied or forecast in such statements.

AR cautions you that these forward-looking statements are subject to all of the risks and uncertainties, most of which are difficult to predict and many of which are beyond the AR's control, incident to the exploration for and development, production, gathering and sale of natural gas, NGLs and oil. These risks include, but are not limited to, commodity price volatility, inflation, lack of availability of drilling and production equipment and services, environmental risks, drilling and other operating risks, regulatory changes, the uncertainty inherent in estimating natural gas and oil reserves and in projecting future rates of production, cash flow and access to capital, the timing of development expenditures, and the other risks described under the heading "Item 1A. Risk Factors" in AR's Annual Report on Form 10-K for the year ended December 31, 2018.

This presentation includes certain financial measures that are not calculated in accordance with U.S. generally accepted accounting principles ("GAAP"). These measures include (i) Consolidated Adjusted EBITDAX, (ii) Stand-alone Adjusted Operating Cash Flow, (iv) Free Cash Flow. Please see "Antero Definitions" and "Antero Non-GAAP Measures" for the definition of each of these measures as well as certain additional information regarding these measures, including the most comparable financial measures calculated in accordance with GAAP.

Antero Resources Corporation is denoted as "AR" in the presentation, Antero Midstream Partners LP is denoted as "AM" and Antero Midstream GP LP is denoted as "AMGP", which are their respective New York Stock Exchange ticker symbols.

The Size and Scale to Capitalize on the Resource



Antero Resources Profile

Market Cap..... \$2.9B

Enterprise Value⁽¹⁾..... \$6.7B

Corporate Debt Ratings...... Ba2/BB+/BBB-

Stand-alone Leverage⁽²⁾ 2.2x

2019 Net Production Guidance 3.15 - 3.25 Bcfe/d

154 -164 MBbl/d Liquids.....

Proved Reserves..... 18.0 Tcfe

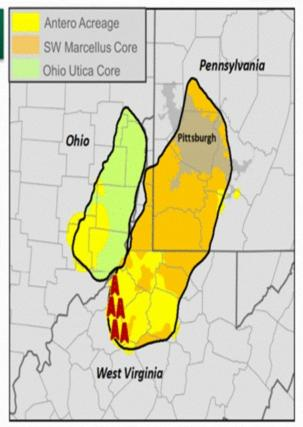
C2+ NGLs⁽³⁾..... 1.052 MMBbls

Condensate..... 46 MMBbls

Net Acres..... 612,000

Core Drilling Locations..... 3,013

AR Midstream Ownership (53%) \$2.5B





Note: Equity market data as of 02/12/19. Reserves as of 12/31/2018. Enterprise value excludes AM net debt. See 2019 Guidance page for production guidance details.

⁽¹⁾ Includes ownership of \$2.4 billion of Antero Midstream units

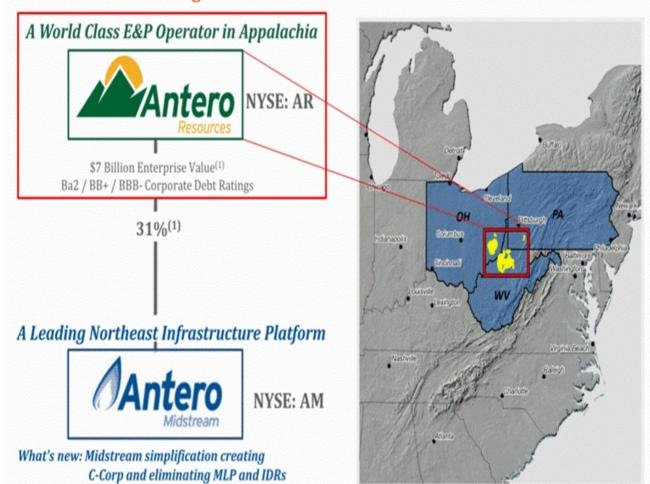
⁽²⁾ Stand-alone leverage is Stand-alone debt divided by LTM Stand-alone Adjusted EBITDAX and represents 12/31/18. See appendix for details.

(3) C2+ proved reserves contain 498 MMBbls of C3+ NGLs and 554 MMBbls of ethane. Assumes approximately 415 MMBbls of additional ethane are left in the natural gas stream.

Antero's Integrated Strategy



The Most Integrated Natural Gas and NGL Platform in the U.S.



\$9 Billion Enterprise Value⁽¹⁾
Ba2 / BB+ / BBB- Corporate Debt Ratings (AM)

1) Assumes 12/31/18 balance sheet and 2/12/19 equity prices. Antero Midstream pro-forms for simplification transaction expected to close in March 2019 as detailed in appendix.

Recent Developments/Near-Term Catalysts



Midstream Simplification (Expected to close in March 2019)

- Expected to provide AR with at least \$300 million in cash depending on the cash election of public AM unitholders (subject to the approval of Antero Midstream unitholders and AMGP shareholders)
- AR will no longer consolidate AM beginning in 1Q 2019, but will account for New AM using the equity method, presenting better clarity for AR investors

Antero Announces 2019 Capital Budget and Production Guidance (January 2019)

- Disciplined plan with >20% reduction in D&C capital spending relative to 2018, within cash flow⁽¹⁾, while targeting 17% - 20% year-over-year production growth in 2019
- Long-term outlook of 10% to 15% production growth creates substantial flexibility to adjust future development plans based on commodity prices

Hedge Restructuring & Deleveraging (December 2018)

- · Generated Proceeds of \$357 million to repay debt
- Resulting hedge portfolio protects price on 100% of 2019 and >50% of 2020 expected natural gas production at ~\$3.00/MMBtu

Mariner East 2 In Service (December 2018)

- ME2 initial phase in service on 12/29/18 (capacity to move AR's 50,000 Bbl/d commitment)
- AR's 11,500 Bbl/d ethane sales contract with Borealis was in service 11/1/2018 and 5,000 Bbl/d ethane contract
 with Ineos in service 1/1/2019 with exports out of Marcus Hook, PA on ME1

Share Repurchases (November/December 2018)

- Repurchased 9.1 million shares (3% of outstanding shares) at an average price of \$14.10/share
- Approximately \$470 million remaining in current \$600 million share repurchase program

Rover Sherwood Lateral In Service (November 2018)

Enabled AR to shift ~550 MMcf/d of gas sales from Appalachian Basin pricing to premium Midwest pricing

(1) Stand-alone drilling and completion capital spending at approximately Stand-alone Adjusted Operating Cash Flow levels assuming \$50 per barrel WTi oil and \$3.00 per MMBtu NYMEX natural gas prices.

Resilient and Flexible Development Plan




Antero's flexible development program through 2023 will be responsive to commodity prices to grow production and maximize free cash flow

Lower Prices: \$50 Oil / \$2.85 Gas

- 10% Production CAGR (2019-2023)
- <2x Stand-alone leverage by 2022
- · Free Cash Flow neutrality
- 100% hedged on 2019 production guidance and 55%-60% hedged on 2020 outlook

Higher Prices: \$65 Oil / \$3.15 Gas

- 15% Production CAGR (2019-2023)
- <1x Stand-alone leverage by 2021
- \$2.5 \$3.0 Bn of Free Cash Flow
- Appropriate mix of return of capital and balance sheet deleveraging



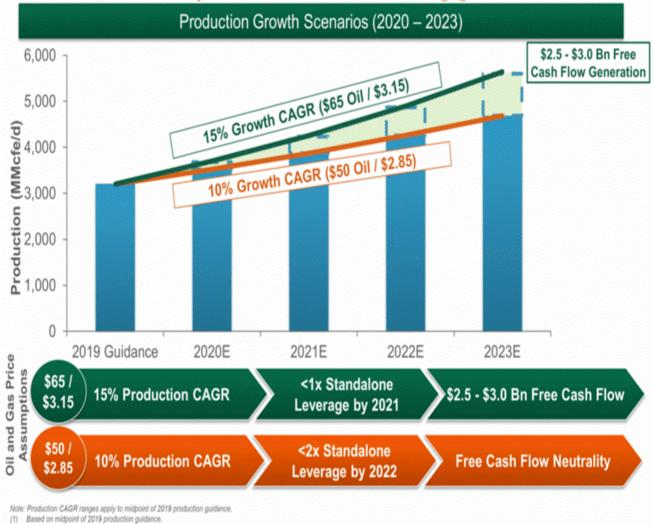
ANTERO RESOURCES | FEBRUARY 2019 PRESENTATION

7

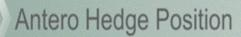
Disciplined Development Plan



Depending on the commodity price environment, Antero is poised to prudently grow production to maximize free cash flow, ultimately resulting in an appropriate mix of return of capital to shareholders and further deleveraging

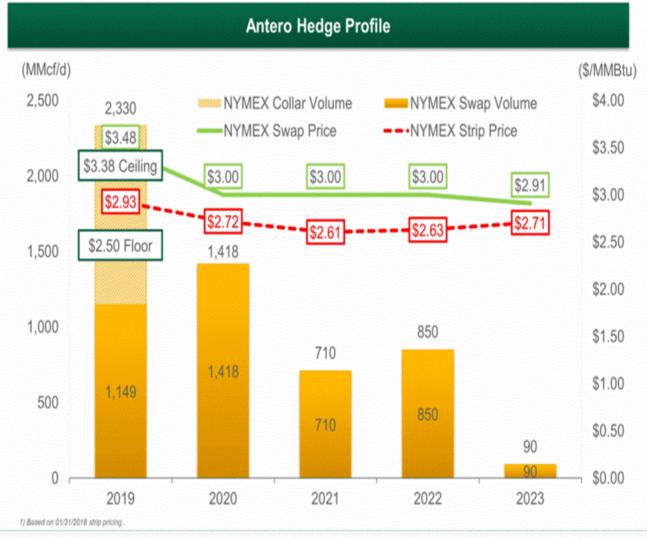


ANTERO RESOURCES | FEBRUARY 2019 PRESENTATION





Realized \$357 MM in proceeds from hedge restructuring while remaining 100% hedged on gas in 2019 and 55%-60% hedged in 2020 at ~\$3.00/MMBtu



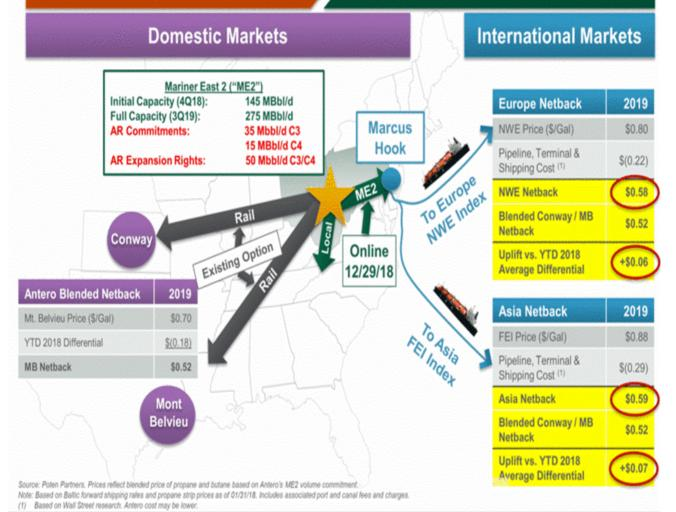
ANTERO RESOURCES | FEBRUARY 2019 PRESENTATION

Antero's NGL Pricing Uplift from Mariner East 2



Mariner East 2 allows AR to access international LPG markets and realize a ~\$2/Bbl to \$4/Bbl uplift on its exported barrels

50,000 Bbl/d Mariner East 2 export capability equates to ~\$50 to \$60 MM of incremental annual cash flow



Antero's First Ethane Export - November 2018



- Antero's 11,500 Bpd C2 sales contract with Borealis commenced on November 1, 2018
- First ship departed Marcus Hook on November 26th with 337,000 barrels of ethane bound for Borealis' steam cracker in Stenungsund, Sweden
- Expect to load ~1 ship per month for duration of 10-year contract

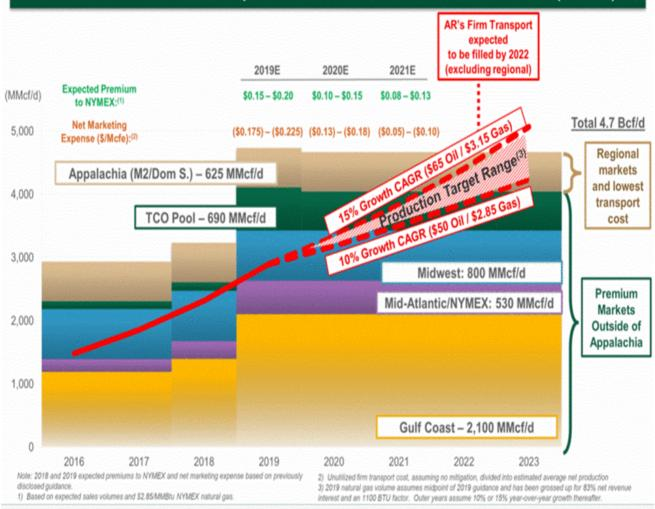


Firm Transportation Portfolio Provides Visibility



All of Antero Resources' contracted firm capacity is now in service, providing visible production growth and premium pricing to NYMEX

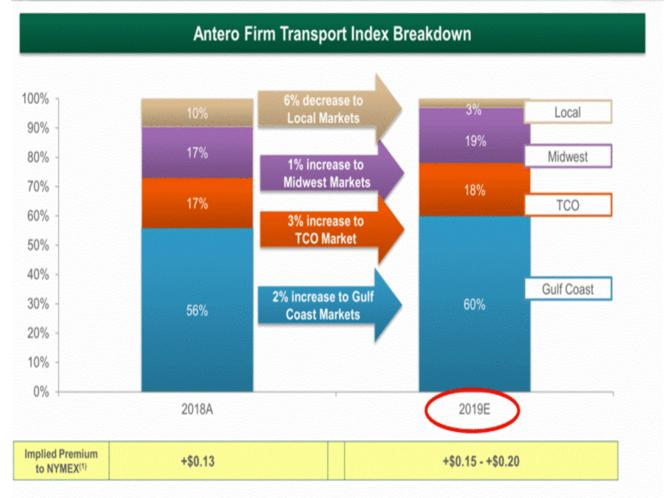
Antero Resources Firm Transportation Portfolio vs. Gross Gas Production (MMcf/d)





Expected Natural Gas Price Realization Improvement





Substantially All of Antero's Gas Is Expected to be Sold in Favorably Priced in 2019

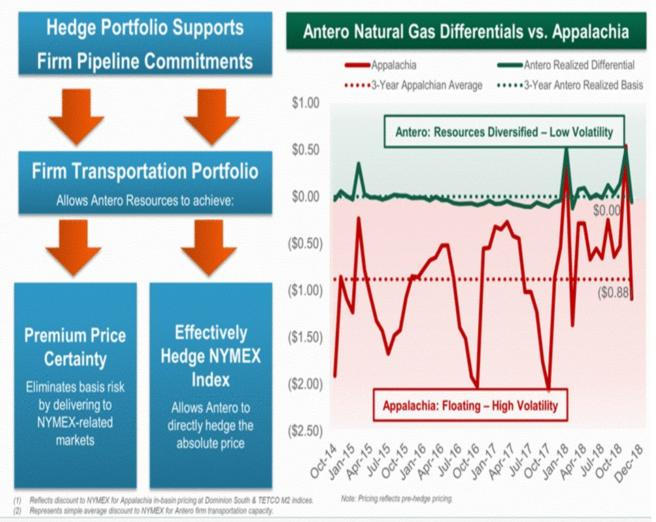
Note: Local index represents a blend of Dominion South and TETCO M2 pricing. Midwest index represents a blend of Chicago and MichCon pricing. Gulf Coast index represents a blend of Gulf and NYMEX-based pricing.

1) 2018 premium to NYMEX includes a ~50.27/Mcf Btu upgrade. 2019E premium to NYMEX represents 2019 guidance and assumes a \$0.30/Mcf Btu upgrade.

Sustainable and De-risked Business Model



Antero Resources is 100% hedged on natural gas in 2019; Hedges and FT provide price stability to support sustainable long-term development



$\rangle\rangle\rangle$

Simplification Transaction - A Near Term Catalyst



Midstream Simplification expected to close in March 2019



Provides AR with at least \$300 million of cash proceeds



Further Aligns the Interest of All Antero Equity Holders and Management



Simplifies the Organizational Structure and Unlocks Shareholder Value



Achieves a "Win-Win" Transaction Across the Antero Family



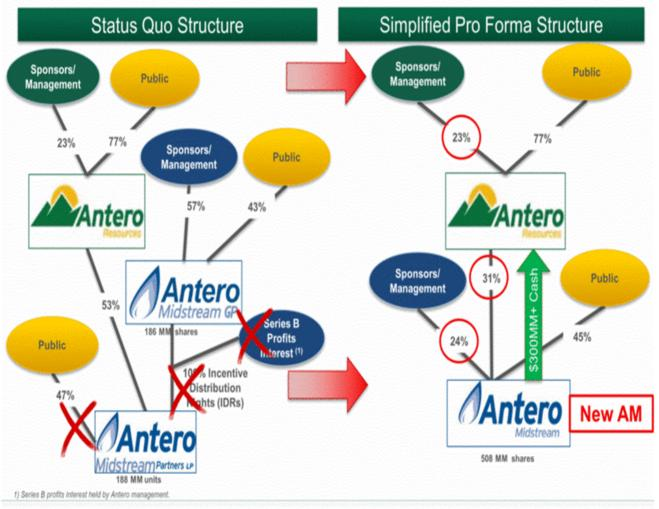
Maintains Antero's Integrated Strategy & Long-Term Outlook

Antero Simplified Pro Forma Structure



Midstream simplification transaction results in one publicly traded midstream entity and better aligns the interests of PE sponsors and management with AR shareholders

- Eliminates IDRs and the Series B profits interests related to the IDRs
- · AR shareholders and PE sponsors / management will all own the same type of interest in the midstream entity (common stock)



ANTERO RESOURCES | FEBRUARY 2019 PRESENTATION

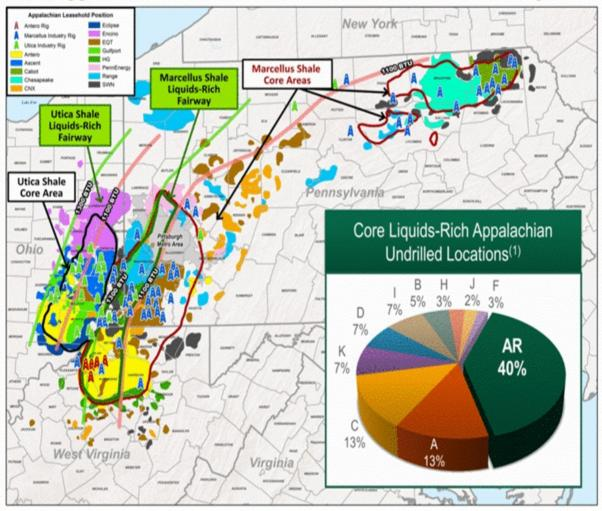




Prolific Underlying Resource Underpins Growth



Antero Resources holds 40% of the core undrilled liquids-rich locations in Appalachia with attractive economics and low breakeven prices

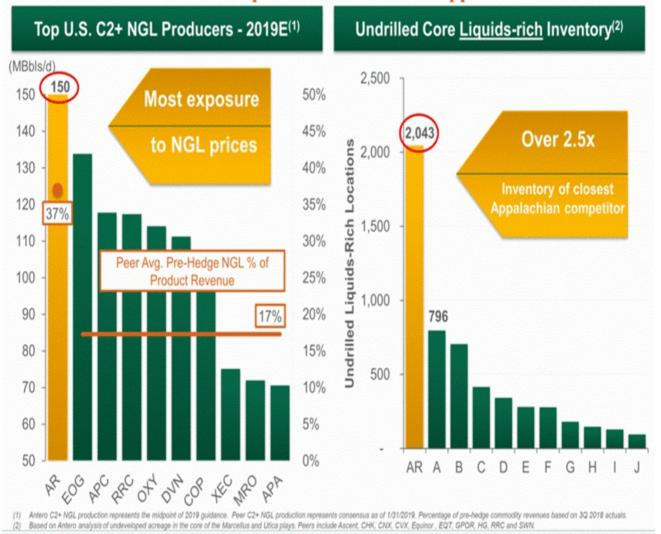


Peers include Ascent, CHK, CNX, COG, CVX, EQT, GPOR, HG, RRC and SWN. Based on Antero analysis of undeveloped acreage in the core of the Marcellus and Ohio Utica Shales. Rigs as of 2/1/2019. Locations as of 9/30/18.

Antero is the Largest NGL Producer in the U.S.



Antero is the largest NGL producer in the U.S. and controls <u>40%</u> of the core undrilled liquids-rich locations in Appalachia⁽²⁾



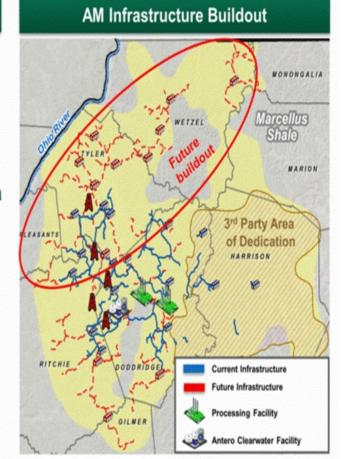
Midstream Driving Value for AR Since Inception



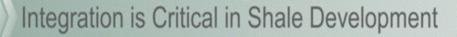
Owning and controlling the infrastructure is critical to sustainable development; Antero Midstream provides a customized midstream solution

Midstream Ownership Benefits

- Takeaway assurance and reliable project execution
- Never missed a completion date with fresh water delivery system
- Just-in-time capital investment
- Unparalleled downstream visibility
- Attractive return on investment (4.2x ROI for AR)⁽¹⁾

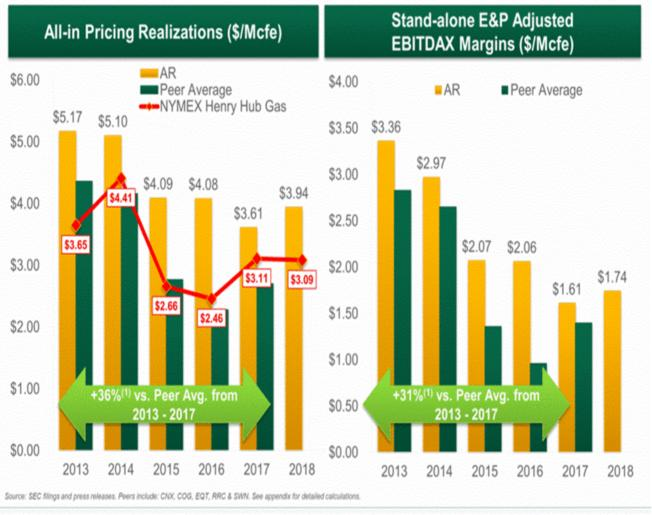


¹⁾ Pro forma for midstream simplification transaction. Assumes \$300 million in proceeds to AR.



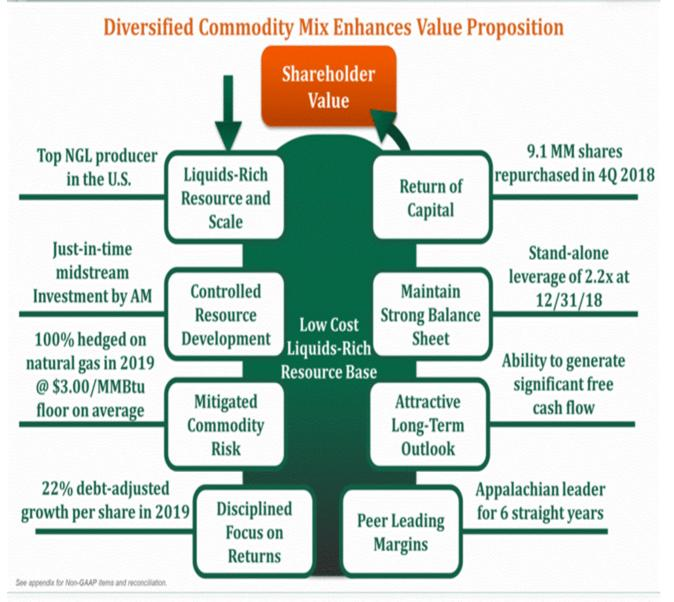



Antero's integrated strategy has resulted in peer-leading realized prices and margins for 6 straight years and consistent results through commodity cycles



Antero: Not Just a Natural Gas Producer



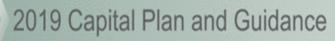




Antero Capitalization – Pro forma as of 12/31/18



	Antero	Antero	
As of December 31, 2018 (SMM)	Antero Midstream	Antero Resources (Stand-alone)	Antero Resource (Consolidated
Cash	\$0	\$0	\$
Debt			
Revolving Credit Facility	\$990	\$405	\$1,39
5.375% Senior Notes Due 2021		\$1,000	\$1,00
5.125% Senior Notes Due 2022		\$1,100	\$1,10
5.625% Senior Notes Due 2023		\$750	\$75
5.375% Senior Notes Due 2024	\$650		\$65
5.000% Senior Notes Due 2025		\$600	\$60
Net unamortized debt issuance costs	(\$8)	(\$25)	(\$33
Total Debt	\$1,632	\$3,830	\$5,46
Net Debt (Total Debt - Cash)	\$1,632	\$3,830	\$5,46
LTM Adjusted EBITDA	\$717	\$1,717	\$2,03
Debt / LTM Adjusted EBITDA	2.3x	2.2x	2.7
Credit Facility Capacity	\$1,500	\$2,500	
Liquidity	\$510	\$2,095	
Publicly Announced Pro Forma Adjustments to Net Debt Since December 31, 2018 (SMM)	Antero Midstream	Antero Resources (Stand-alone)	Antero Resource (Consolidated
Cash Consideration for Simplification Transaction	\$598	(\$297)	\$30
Total Adjustments to Net Debt: Increase / (Decrease)	\$598	(\$297)	\$30
Pro Forma Net Debt	\$2,230	\$3,533	\$5,76
Pro Forma Debt / LTM Adjusted EBITDA	3.1x	2.1x	2.8
Credit Facility Capacity	\$2,000	\$2,500	
	,000		





Released on January 8, 2019

	Stand-alone	Consolidated				
Net Production (Bcfe/d)	3.15 – 3.25					
Net Natural Gas Production (Bcf/d)	2.225 – 2.275					
Net Liquids Production (Bbl/d)	154,000 – 164,000					
Net Oil, C3+ and Ethane Production (Bbl/d)	Oil: 8,500 – 9,500 C3+: 97,500 – 102,500 C2: 48,000 – 52,0					
Natural Gas Realized Price Differential to Nymex (\$/Mcf)	\$0.15 to \$0.20 Premium					
C3+ NGL Realized Price (% of Nymex WTI)	60% – 65%					
Cash Production Expense (\$/Mcfe)(1)	\$2.15 - \$2.25 \$1.65 - \$1.75					
Marketing Expense (\$/Mcfe)	\$0.175	- \$0.225				
G&A Expense (\$/Mcfe) (before equity-based compensation)	\$0.10 - \$0.14	\$0.125 - \$0.175				
D&C Capital Expenditures (\$MM)	\$1,300 - \$1,450	\$1,100 - \$1,250				
Land Capital Expenditures (\$MM)	\$75 -	- \$100				
Average Operated Rigs, Average Completion Crews & Operated Wells Completed	Rigs: 5 Completion Crews: 4	4 Wells Completed: 115 – 125				

Note: See Appendix for key definitions. 2019 average NYMEX and WTI pricing was \$3.00/MMBtu and \$50.00/Bbl, respectively,
(1) Includes lease operating expense, gathering, compression, processing and transportation expense and production and ad valorem taxes.

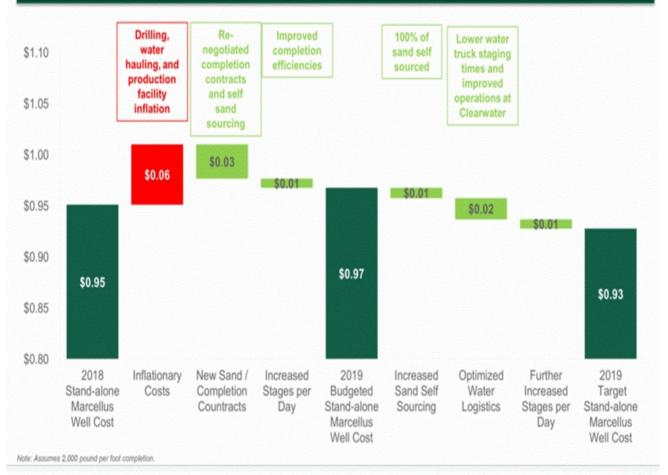
APPENDIX | 2019 GUIDANCE 25

Antero Resources D&C Capital



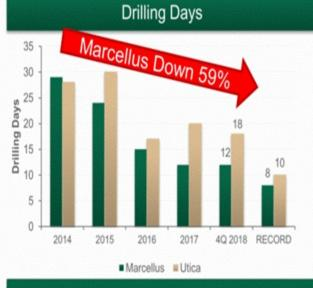
Through negotiating contracts and self sourcing sand, Antero was able to mitigate a majority of inflationary pressures on D&C capital for 2019

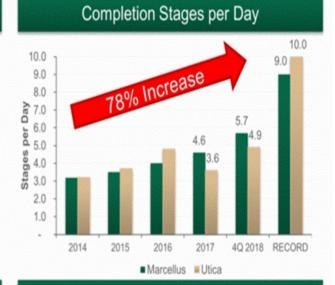
Antero Resources Stand-alone Marcellus Well Cost (\$MM/1,000' assuming 12,000' Lateral)



Drilling and Completion Efficiencies








Average Lateral Length per Well



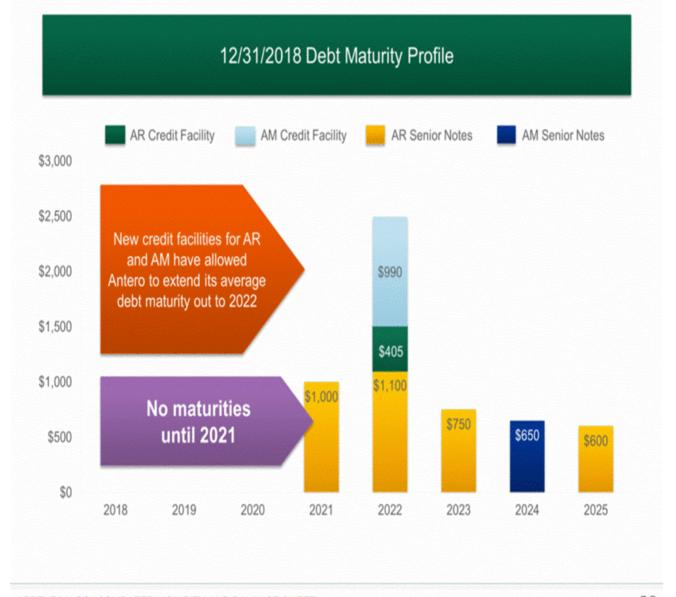


Average Lateral Feet per Day



Liquidity & Debt Term Structure





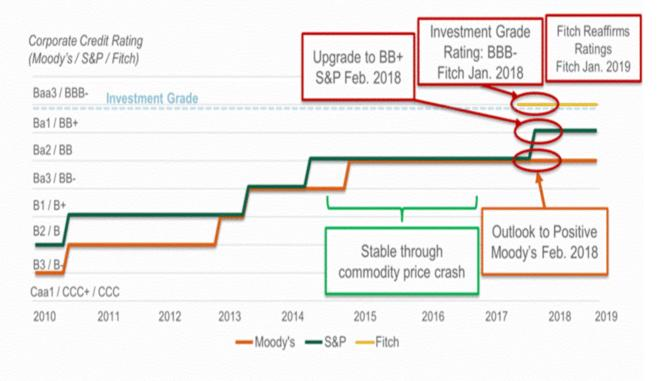
Deleveraging is Driving Ratings Momentum



Corporate Credit Ratings History

Stable Credit Ratings with Consistent Upgrades from the Beginning of the Decade Through the Downturn

Investment Grade Rating from Fitch (BBB-) and Upgrade from S&P (BB+)



Credit Markets Have a Strong Appreciation for Antero Momentum

Antero Definitions



Consolidated Adjusted EBITDAX: Represents net income or loss from continuing operations, including noncontrolling interests, before interest expense, interest income, derivative fair value gains or losses (excluding net cash receipts or payments on derivative instruments included in derivative fair value gains or losses), taxes, impairment, depletion, depreciation, amortization, and accretion, exploration expense, franchise taxes, equity-based compensation, gain or loss on early extinguishment of debt, and gain or loss on sale of assets. Consolidated Adjusted EBITDAX also includes distributions from unconsolidated affiliates and excludes equity in earnings or losses of unconsolidated affiliates. See "Antero Non-GAAP Measures" for additional detail.

Consolidated Adjusted Operating Cash Flow: Represents net cash provided by operating activities before changes in current assets and liabilities. See "Antero Non-GAAP Measures" for additional detail.

Consolidated Drilling & Completion Capital: Represents drilling and completion capital as reported in AR's consolidated cash flow statements (i.e., fees paid to AM for water handling and treatment are eliminated upon consolidation and only operating costs associated with water handling and treatment are capitalized).

F&D Cost: Represents current D&C cost per 1,000' lateral divided by net EUR per 1,000' lateral assuming 85% NRI in Marcellus and 81% NRI in Utica. There is no directly comparable financial measure presented in accordance with GAAP for F&D Cost and therefore, a reconciliation to GAAP is not practicable.

Free Cash Flow: Represents Stand-alone Adjusted operating cash flow, less Stand-alone E&P Drilling and Completion capital, less Land Maintenance capital. See "Antero Non-GAAP Measures" for additional detail.

Land Maintenance Capital: Represents leasehold capital expenditures required to achieve targeted working interest percentage of 95% for 5-year development plan (i.e. historical average working interest), plus renewals associated with 5-year development plan.

Stand-alone Adjusted EBITDAX: Represents income or loss from continuing operations as reported in the Parent column of AR's guarantor footnote to its financial statements before interest expense, interest income, derivative fair value gains or losses from exploration and production and marketing (excluding net cash receipts or payments on derivative instruments included in derivative fair value gains or losses), impairment, depletion, depreciation, amortization, and accretion, exploration expense, franchise taxes, equity-based compensation, gain or loss on early extinguishment of debt, gain or loss on sale of assets, and gain or loss on changes in the fair value of contingent acquisition consideration. Stand-alone E&P Adjusted EBITDAX also includes distributions received from limited partner interests in Antero Midstream common units. See "Antero Non-GAAP Measures" for additional detail.

Stand-alone Adjusted Operating Cash Flow: Represents net cash provided by operating activities as reported in the Parent column of AR's guarantor footnote to its financial statements before changes in current assets and liabilities, plus the AM cash distributions payable to AR, plus the earn out payments expected from Antero Midstream associated with the water drop down transaction that occurred in 2015. See "Antero Non-GAAP Measures" on slide 35 for additional detail.

Stand-alone Drilling & Completion Capital: Represents drilling and completion capital as reported in the Parent column of AR's guarantor footnote to its financial statements and includes 100% of fees paid to AM for water handling and treatment and excludes operating costs associated with AM's Water Handling and Treatment segment).

Antero Non-GAAP Measures



Stand-alone Adjusted Operating Cash Flow and Free Cash Flow

Free Cash Flow as presented in this release and defined by the Company represents Stand-alone Adjusted Operating Cash Flow, less Stand-alone Drilling and Completion capital, less Land Maintenance Capital. Stand-alone Adjusted Operating Cash Flow represents net cash provided by operating activities that will be reported in the Parent column of Antero's guarantor footnote to its financial statements before changes in working capital items. Stand-alone Adjusted Operating Cash Flow is widely accepted by the investment community as a financial indicator of an oil and gas company's ability to generate cash to internally fund exploration and development activities and to service debt. Stand-alone Adjusted Operating Cash Flow is also useful because it is widely used by professional research analysts in valuing, comparing, rating and providing investment recommendations of companies in the oil and gas exploration and production industry. In turn, many investors use this published research in making investment decisions.

Management believes that Stand-alone Adjusted Operating Cash Flow and Free Cash Flow are useful indicators of the company's ability to internally fund its activities and to service or incur additional debt on a Stand-alone basis. Management believes that changes in current assets and liabilities, which are excluded from the calculation of these measures, relate to the timing of cash receipts and disbursements and therefore may not relate to the period in which the operating activities occurred and generally do not have a material impact on the ability of the company to fund its operations.

There are significant limitations to using Stand-alone Adjusted Operating Cash Flow and Free Cash Flow as measures of performance, including the inability to analyze the effect of certain recurring and non-recurring items that materially affect the company's net income on a Stand-alone basis, the lack of comparability of results of operations of different companies and the different methods of calculating Stand-alone Adjusted Operating Cash Flow and Free Cash Flow reported by different companies. Stand-alone Adjusted Operating Cash Flow and Free Cash Flow do not represent funds available for discretionary use because those funds may be required for debt service, land acquisitions and lease renewals, other capital expenditures, working capital, income taxes, exploration expenses, and other commitments and obligations.

Stand-alone Adjusted Operating Cash Flow and Free Cash Flow are not measures of financial performance under GAAP and should not be considered in isolation or as a substitute for cash flows from operating, investing, or financing activities, as an indicator of cash flows, or as a measure of liquidity.

Total Debt, Net Debt and Stand-alone Net Debt

Net Debt is calculated as total debt less cash and cash equivalents. Management uses Consolidated Net Debt and Stand-alone Net Debt to evaluate its financial position, including its ability to service its debt obligations.

Antero Non-GAAP Measures Continued



Adjusted EBITDAX and Stand-alone Adjusted EBITDAX

Adjusted EBITDAX as defined by the Company represents net income or loss, including noncontrolling interests, before interest expense, interest income, derivative fair value gains or losses, but including net cash receipts or payments on derivative instruments included in derivative fair value gains or losses, taxes, impairments, depletion, depreciation, amortization, and accretion, exploration expense, equity-based compensation, gain or loss on early extinguishment of debt, and gain or loss on sale of assets. Adjusted EBITDAX also includes distributions from unconsolidated affiliates and excludes equity in earnings or losses of unconsolidated affiliates.

Stand-alone Adjusted EBITDAX as defined by the Company represents income or loss as reported in the Parent column of Antero's guarantor footnote to its financial statements before interest expense, interest income, gains or losses from commodity derivatives and marketing derivatives, but including net cash receipts or payments on derivative instruments included in derivative gains or losses, income taxes, impairments, depletion, depreciation, amortization, and accretion, exploration expense, equity-based compensation, gain or loss on early extinguishment of debt, gain or loss on sale of assets, equity in earnings or loss of Antero Midstream and gain or loss on changes in the fair value of contingent acquisition consideration. Stand-alone Adjusted EBITDAX also includes distributions received from limited partner interests in Antero Midstream common units.

The GAAP financial measure nearest to Adjusted EBITDAX is net income or loss including noncontrolling interest that will be reported in Antero's condensed consolidated financial statements. The GAAP financial measure nearest to Stand-alone Adjusted EBITDAX is Stand-alone net income or loss that will be reported in the Parent column of Antero's guarantor footnote to its financial statements. While there are limitations associated with the use of Adjusted EBITDAX and Stand-alone Adjusted EBITDAX described below, management believes that these measures are useful to an investor in evaluating the company's financial performance because these measures:

- are widely used by investors in the oil and gas industry to measure a company's operating performance without regard to items excluded from the
 calculation of such term, which can vary substantially from company to company depending upon accounting methods and book value of assets, capital
 structure and the method by which assets were acquired, among other factors;
- helps investors to more meaningfully evaluate and compare the results of Antero's operations (both on a consolidated and Stand-alone basis) from period to period by removing the effect of its capital structure from its operating structure; and
- is used by management for various purposes, including as a measure of Antero's operating performance (both on a consolidated and Stand-alone basis), in presentations to the company's board of directors, and as a basis for strategic planning and forecasting. Adjusted EBITDAX is also used by the board of directors as a performance measure in determining executive compensation. Adjusted EBITDAX, as defined by our credit facility, is used by our lenders pursuant to covenants under our revolving credit facility and the indentures governing the company's senior notes.

There are significant limitations to using Adjusted EBITDAX and Stand-alone Adjusted EBITDAX as measures of performance, including the inability to analyze the effect of certain recurring and non-recurring items that materially affect the company's net income on a consolidated and Stand-alone basis, the lack of comparability of results of operations of different companies and the different methods of calculating Adjusted EBITDAX reported by different companies. In addition, Adjusted EBITDAX and Stand-alone Adjusted EBITDAX provide no information regarding a company's capital structure, borrowings, interest costs, capital expenditures, and working capital movement or tax position.

Antero has not included reconciliations of Stand-alone Adjusted Operating Cash Flow and Free Cash Flow to their nearest GAAP financial measures because it cannot do so without unreasonable effort and any attempt to do so would be inherently imprecise.

32



Antero Resources Stand-alone Adjusted EBITDAX Reconciliation



Stand-alone LTM Adjusted EBITDAX Reconciliation

		Stand-alone
		Twelve months ended
(in thousands)		December 31, 2018
Net (loss) and comprehensive (loss) attributable to Antero Resources Corporation	S	(397,517)
Commodity derivative fair value (gains) losses		87,594
Gains on settled commodity derivatives		243,112
Marketing derivative fair value gains		(94,081)
Gains on settled marketing derivatives		72,687
Interest expense		224,977
Income tax benefit		(128,857)
Depletion, depreciation, amortization, and accretion		845,136
Impairment of unproved properties		549,437
Impairment of gathering systems and facilities		4,470
Exploration expense		4,958
Gain on change in fair value of contingent acquisition consideration		93,019
Equity-based compensation expense		49,341
Equity in (earnings) loss of Antero Midstream Partners LP		3,664
Distributions from Antero Midstream Partners LP		159,181
Adjusted EBITDAX	S	1,717,121



Antero Resources Stand-alone Adjusted EBITDAX Per Mcfe



Stand-alone Adjusted EBITDAX per Mcfe Reconciliation (Annual)

	2013	2014	2015	2016	2017	102018		2Q2018	3Q2018	4Q2018
(SMcfe)										
Natural Gas, Oil, Ethane and NGL sales	\$ 4.31	\$ 4.74	\$ 2.53	\$ 2.60	\$ 3.35	\$ 3.56	\$	3.35	\$ 3.70	\$ 4.05
Realized commodity derivative gains (losses)	\$ 0.86	\$ 0.37	\$ 1.57	\$ 1.48	\$ 0.26	\$ 0.47	\$	0.42	\$ 0.28	\$ (0.09)
Distributions from Antero Midstream	\$	\$	\$ 0.16	\$ 0.17	\$ 0.16	\$ 0.17	\$	0.17	\$ 0.16	\$ 0.15
Less: WGL + SJR Impact					\$ 0.10					
All-In E&P Revenue	\$ 5.17	\$ 5.10	\$ 4.27	\$ 4.25	\$ 3,77	\$ 4.21	\$	3.94	\$ 4.15	\$ 4,11
Gathering, compression, processing, and transportation	\$ 1.25	\$ 1.46	\$ 1.56	\$ 1.70	\$ 1.75	\$ 1.80	\$	1.79	\$ 1.77	\$ 1.88
Production and ad valorem taxes	0.24	0.23	0.14	0.10	0.11	0.12		0.11	0.12	0.15
Lease operating expenses	0.05	0.08	0.07	0.07	0.11	0.15		0.14	0.14	0.15
Net Marketing Expense / (Gain)		0.14	0.23	0.16	0.13	(0.27)		0.30	0.31	0.22
General and administrative (before equity-based compensation)	0.26	 0.23	0.20	 0.16	0.15	 0.15	-	0.15	 0.14	0.11
Total E&P Cash Costs	\$ 1.81	\$ 2.14	\$ 2.20	\$ 2.19	\$ 2.26	\$ 1.93	\$	2.48	\$ 2.48	\$ 2.51
E&P EBITDAX Margin (All-In)	\$ 3.36	\$ 2.96	\$ 2.07	\$ 2.06	\$ 1.61	\$ 2.28	\$	1.46	\$ 1.68	\$ 1.61
Production Volumes (Bcfe)	191	368	545	676	822	214		229	250	296
\$ Millions										
Natural Gas, Oil, Ethane and NGL sales	\$ 821	\$ 1,741	\$ 1,379	\$ 1,757	\$ 2,751	\$ 762	\$	768	\$ 925	\$ 1,197
Realized commodity derivative gains (losses)	164	136	857	1,003	214	101		96	71	(25
Distributions from Antero Midstream			89	112	132	36		39	41	44
All-In E&P Revenue	\$ 985	\$ 1,877	\$ 2,324	\$ 2,872	\$ 3,097	\$ 900	\$	903	\$ 1,037	\$ 1,216
Gathering, compression, processing, and transportation	239	537	853	1,146	1,441	384		410	443	556
Production and ad valorem taxes	46	86	77	69	91	25		25	29	43
Lease operating expenses	9	28	36	51	94	31		32	35	44
Net Marketing Expense / (Gain)		50	123	106	108	(59)		69	78	66
General and administrative (before equity-based compensation)	50	86	108	110	 119	31		33	34	33
Total E&P Cash Costs	\$ 345	\$ 786	\$ 1,196	\$ 1,483	\$ 1,853	\$ 413	\$	569	\$ 619	\$ 742



Antero Midstream Non-GAAP Measures



The following table reconciles consolidated total debt to consolidated net debt ("Net Debt") as used in this presentation (in thousands):

		December 31, 2018
Bank credit facility	S	990,000
5.375% AM senior notes due 2024		650,000
Net unamortized debt issuance costs		(7,853)
Total debt	S	1,632,147
Cash and cash equivalents		_
Net debt	S	1,632,147

The following table reconciles net income to Adjusted EBITDA for the twelve months ended December 31, 2018 as used in this presentation (in thousands):

p/		
	Twelve	Months Ended
	Dec	cember 31, 2018
Net income	\$	585,944
Impairment of property and equipment		5,771
Change in fair value of contingent acquisition consideration		(106,275)
Adjusted Net Income	S	485,440
Interest expense		61,906
Depreciation expense		130,013
Accretion of contingent acquisition consideration		13,256
Accretion of asset retirement obligation		135
Equity-based compensation		21,073
Equity in earnings of unconsolidated affiliates		40,280
Distributions from unconsolidated affiliates		46,415
Gain on asset sale		(583)
Adjusted EBITDA	\$	717,375